

Ref: VGL/CS/2023/89 Date: 06th September, 2023

National Stock Exchange of India Limited (NSE) Exchange Plaza, C-1, Block G, Bandra Kurla Complex, Bandra, Mumbai – 400 051 Symbol: VAIBHAVGBL BSE Limited
Phiroze JeejeeBhoy Towers,
Dalal Street,
Mumbai – 400 001
Scrip Code: 532156

<u>Subject: Intimation for participation in Non-deal Roadshow</u>

Dear Sir / Madam,

Pursuant to Regulation 30(6) of the SEBI (Listing Obligations and Disclosure Requirements) Regulations, 2015, as amended, we wish to inform that the management of the company will be meeting Investors in USA on 11th and 12th September 2023. The meetings will be one-on-one, and it will be a non-deal roadshow.

A copy of the latest results presentation will be discussed during the roadshow which is hereby enclosed for your information.

The details of the said meetings and presentation is also made available on Company's website www.vaibhavglobal.com and also available on BSE Limited's website - www.bseindia.com and NSE's website — www.nseindia.com


Note: Any unforeseen exigency on the part of Company / Host may lead to change in date / time.

Thanking you,

Yours Truly,

For Vaibhav Global Limited

Sushil Sharma
Company Secretary







Vaibhav Global Limited

Global Retailer on TV and Digital Platforms of Fashion Jewellery, Lifestyle
Products and Accessories

Results Presentation: Q1 FY24

Disclaimer



This presentation contains "forward looking statements" including, but without limitation, statements relating to the implementation of strategic initiatives, and other statements relating to Vaibhav Global Limited (VGL) and its group companies' future business developments and economic performance. While these forward-looking statements indicate our assessment and future expectations concerning the development of our business, a number of risks, uncertainties and other unknown factors could cause actual developments and results to differ materially from our expectations.

These factors include, but are not limited to, general market, macro-economic, government and regulatory trends, movements in currency exchange and interest rates, competitive pressures, technological developments, changes in the financial conditions of third parties dealing with us, legislative developments, and other key factors that could affect our business and financial performance. Vaibhav Global Limited undertakes no obligation to periodically revise any forward-looking statements to reflect future/likely events or circumstances.



MD's Message



Commenting on Q1 FY24 results,
Mr. Sunil Agrawal,
Managing Director,
Vaibhav Global Limited said:

Sales for the quarter were Rs. 658 crores, an increase of 4.8% over same quarter of last fiscal year. Our 5 years CAGR stays healthy at 11% suggesting robustness of our business model amidst various kinds of economic cycles.

In Q1 our gross margins continue to remain healthy at 61.2%. Our in-house manufacturing capabilities and a global sourcing base provide us with a competitive advantage and enables market leading gross margins. EBITDA margin for the quarter has been at 10.0% of revenue vs 7.0% in Q1 FY23. Our sustained efforts towards cost optimisation and better pricing have enabled us to improve profitability since last couple of quarters.

In US and UK, consumer sentiments are still muted from historic perspective but are showing signs of improvement. Our customer outreach effort and household expansion continues in these markets. We are augmenting our reach by adding more TV cable and OTA households. Germany is faring well and clocking monthly revenue of € 1.5 million at gross margin of 60%+. Recently, we added 13 million households through partnering with Vodafone- one of the largest cable TV service providers. We are expecting to get additional distribution in Germany in Q3, which would get us to over 95% of the market penetration. As these airtime opportunities are not easily available, we will not hesitate to invest. With these investments we now expect reaching breakeven in Germany by H2 of FY25.

Further, the 4R's- widening Reach, new customer Registration, customer Retention and Repeat purchases, are our key priorities. The reach of our TV networks by end of Q1 FY24 was approximately 141 million TV homes, which was 11% higher YoY. New registrations in trailing 12-month period came in at 3.1 lakhs. Our customer retention rates were at 38% on TTM basis, vis-à-vis 41% of last year. Customers bought an average of 23 pieces on TTM basis. Both repeat and retention rates were slightly lower due to higher price points and broader macro challenges.

Sustainability is at the core of everything we do. We are delighted to announce that recently we issued our 2nd annual ESG report. The report reflects our efforts towards value creation with focus on transparency, strong governance, and ethical business practices. We are delighted to receive the 'Net Zero Energy Building' certification by IGBC. This quarter we surpassed the milestone of donating our 78 millionth meal to school children since inception of our mid-day meal programme called as 'Your Purchase Feeds...'.

We have a strong balance sheet and are confident in our strategies and our teams. Our outlook for medium to long-term remains intact. We will deliver our original guidance of 8% to 10% revenue growth in FY24 and mid-teens growth FY25 onwards. We will gain strong operating leverage in current as well as next financial year. We have a robust cash flow model and record of returning meaningful cash to shareholders. The BoD has declared interim dividend of Rs. 1.50 per equity share for the quarter.

Table of Contents



Company Overview

6

Business Overview

10

Operational & Financial Highlights


24

Financial Performance Trends

36

Annexures

41



Q1 FY24 Highlights





4.8% growth in revenue amidst macro challenges



Gross margins at 61.2% reflecting strength of vertically integrated business model



EBITDA margin at 10% vs 7% in Q1 FY23. YoY improvement on account of better pricing and cost rebase



Unique customer base at 4.4 lakhs with new registration number at 3.1 lakhs on TTM basis



Sustained investments towards increasing the presence on digital platforms



Declared interim dividend of Rs. 1.50 per equity share for first quarter



- Vaibhav Global Limited conferred with India Risk Management Award by CNBC-TV18 & ICICI Lombard
- Net Zero Energy Building certified by IGBC



78 mn meals since inception of mid-day meal program 'Your Purchase Feeds...'. Serving ~ 48k meals per school day



Guiding Pillars That Defines VGL





OUR VISION

Be the Value Leader in Electronic Retailing of Jewellery & Lifestyle Products



To deliver one million meals per day to children in need by 'FY31' through our one for one meal program- 'Your Purchase Feeds...'

CORE VALUES





Honesty



Passion



Positive Attitude



Commitment

About Us



Vertically-integrated Digital Retailer of fashion jewellery & lifestyle products

- End-to-end B2C business model
- Presence through proprietary TV channels and digital platforms

Strong Management and Governance

- Professional management team
- Experienced Independent Board

Solid Infrastructure Backbone

- Continued investment in building digital capabilities
- Scalable model with limited capex requirement

Strong Customer Visibility

- TV Homes accessed (*FTE): ~ 141 mn households
- Growing online presence

Exceptional one for one social program – 'Your Purchase Feeds...'

- Every piece sold results in one meal for school-going child
- Served 78 million meals till date

Robust Customer Engagement

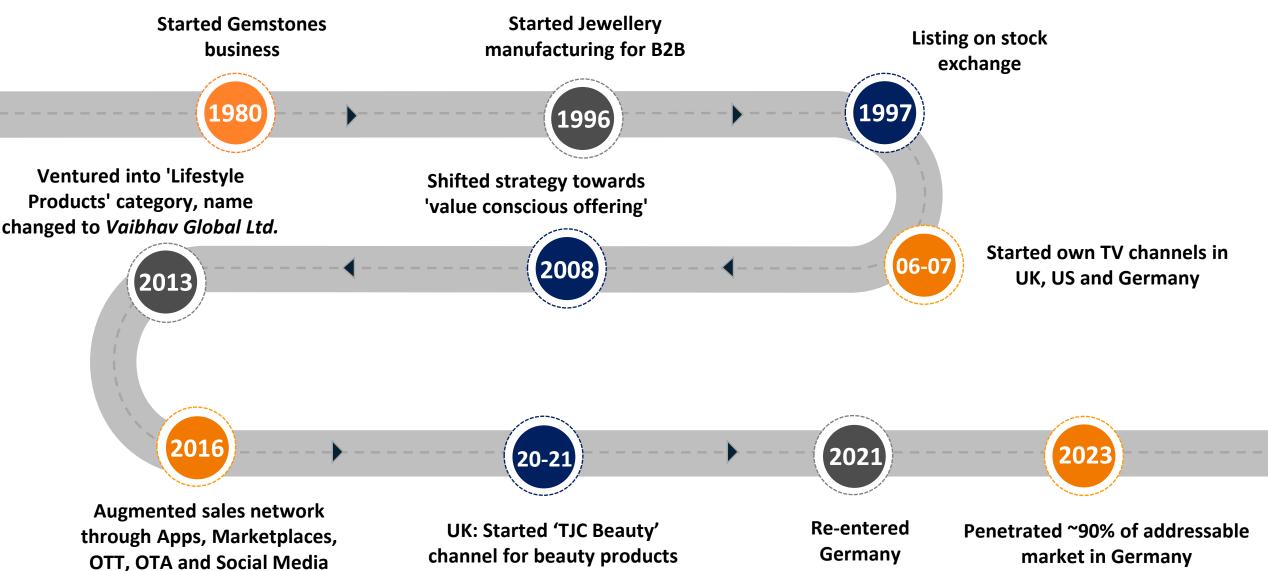
- Omni-channel B2C retail presence
- Cross selling potential



*FTE: Full Time Equivalent

An Evolving Journey







E-tailing in High Potential Markets (USD 20 bn)







GERMANY & AUSTRIA

UK

Opportunity size

\$14- \$15 bn

\$2-\$2.5 bn

~\$3 bn

- Target customers: Baby Boomers (65+ years) & Gen X (45+ years)
- Value-buying proposition of \$25-\$45
- ➤ Widest product range comprising ~25,000 SKUs





Strategic Enablers



1. Omni-Channel Presence

(Proprietary TV, Website, Apps, OTT, Marketplaces & Social Media)





2. Vertically Integrated Supply Chain







4. In-House Brand And Innovation

1. A Global Retailer on TV and Digital Platforms



PROPRIETARY 'TV CHANNELS'




Reaching TV homes through
Cable, Satellite and OTA broadcasts (Over The Air)

'DIGITAL' PLATFORMS

Proprietary Digital Platform

www.shoplc.com www.tjc.co.uk www.shoplc.de



Third Party Marketplaces Google Walmart fba Marketplace Save money, Live better.





2. Vertically Integrated Supply Chain



Manufacturing in Asian countries





Selling in western countries



Resulting in industry leading gross margin of 60%+

2. Complemented by a Robust Sourcing Base





Sourcing Countries

- India
- UK
- China
- Mozambique
- Thailand
- Germany
- Indonesia
- Italy
- Tanzania
- Turkey
- Russia
- Poland
- Morocco
- Singapore
- Myanmar
- UAE
- Madagascar Japan
- Bolivia
- Bangladesh
- Kenya
- Philippines
- South Korea Czech
- Vietnam
- Republic
- Brazil
- Taiwan
- Sri Lanka
- Australia
 - US

3. Constantly Reimagining Growth Through New Designs & Products



Fashion Jewellery & Gemstones

- ~14K-15K new jewellery designs launched annually
- In-house testing lab and manufacturing

Life-Style Products

- A rich product basket of ~5000 unique SKUs
- Facilitated by innovation & global sourcing base of 30 countries

Some of the best-selling products





Rhapsody Tanzanite Ring



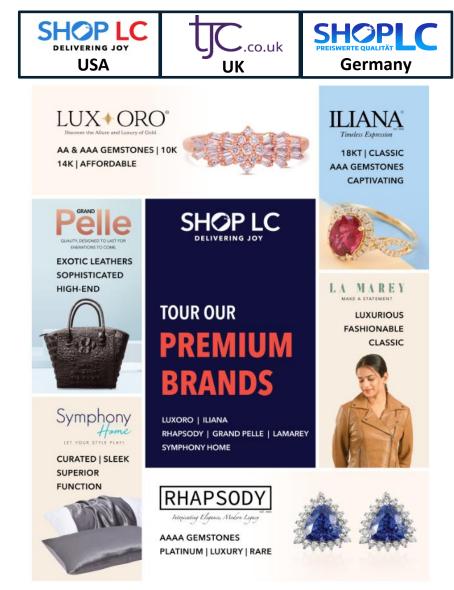


Soul Smart Watch

4. Strengthening Own Brand Portfolio

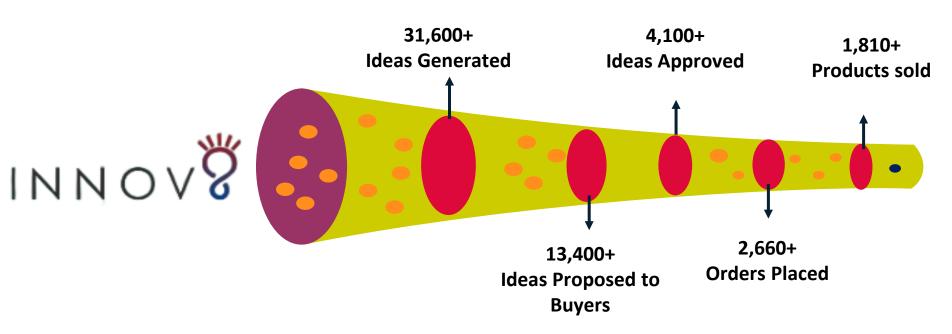


- Leveraging manufacturing & digital capabilities
- Number of brands: 31
- Current revenue mix: ~29% of B2C revenue
- Target revenue mix: ~50% by FY27 of B2C revenue
- Brand matrix (price laddering and offering)
- Increase repeats and retention using brand archetypes
- Focus on 'IPR' rights for brand loyalty
- Inorganic opportunities (example: Rachel Galley)



4. 'Innovation' Focused







Global Search Program

A Global product innovation and search program

Crowdsourcing of Ideas

From employees, customers and external stakeholders

Other Programs









Revenue contribution of 'new items introduced' (TTM basis):

~70%

RESULTING IN

Top decile shareholders' returns



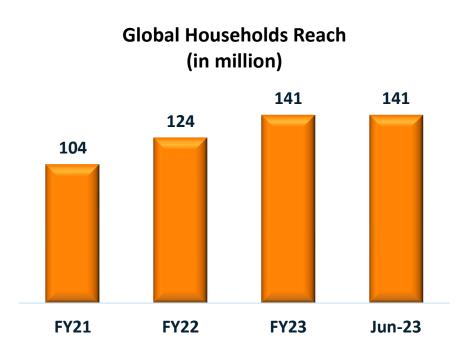
Growing Consistently

Parameters (Rs. in crores)	FY 98	FY 23	CAGR (25 years)	Return (x times)
Revenue	43.6	2,690.9	17.9%	62
EBITDA	6.2	227.3	15.5%	37
Profit Before Tax	5.4	141.4	13.9%	26
Profit After Tax	5.3	105.1	12.7%	20
Net Worth	21.8	1,201.3	17.4%	55

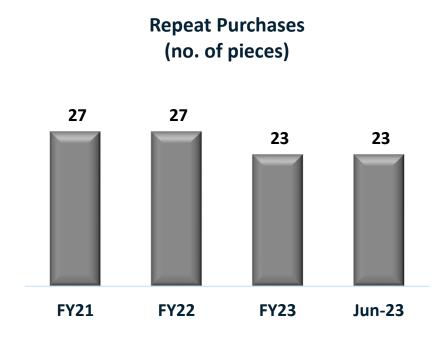
^{~23.5%} CAGR in market cap. since IPO (~243 times), excluding dividend

With Consistent Business Delivery





Reach

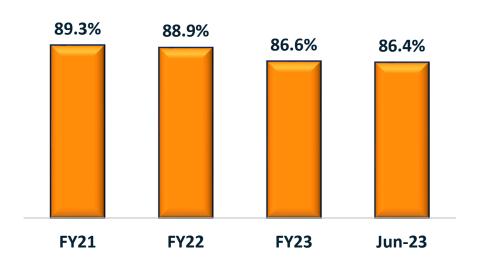


Repeat Purchases

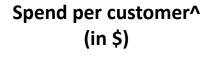
With Consistent Business Delivery

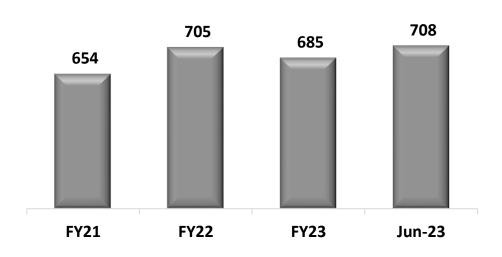






Retention Rate





Spend per customer

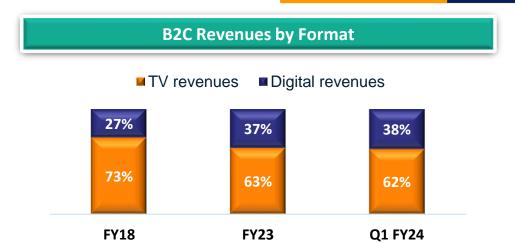
 $[\]mbox{*}$ Retention data comprises Shop LC (US) and Shop TJC (UK)

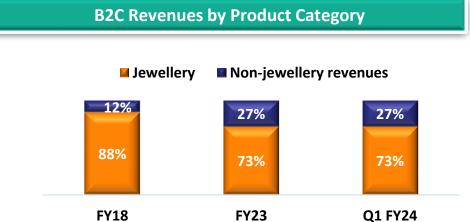
^{*} Refers to retention rate of customers who have bought more than 20 times on TTM basis

[^] June-23 numbers are calculated on TTM basis

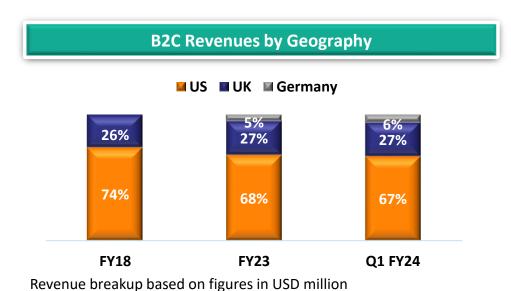
Broad Based E-tailer

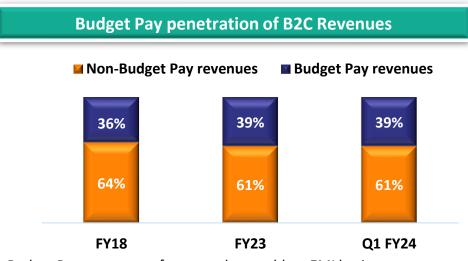






Jewellery: Fashion Jewellery, Gemstones and Accessories Non-Jewellery: Lifestyle products, Home Décor, Beauty & Hair Care, Apparels & Accessories







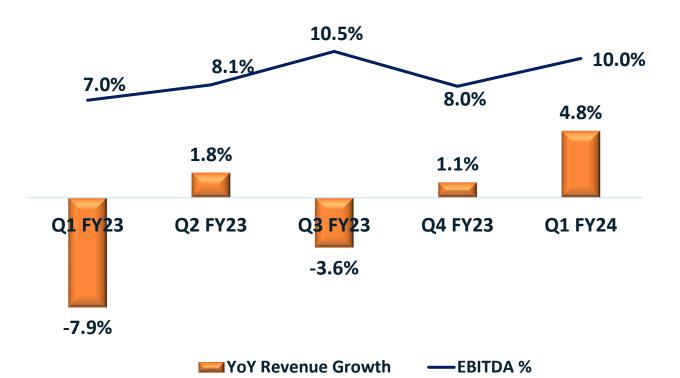
Being Resilient



- Growth amidst
 - > Inflationary environment
 - ➤ Muted consumer sentiments

- EBITDA improved substantially owing to
 - > Efficient price management
 - > Cost rebase

Revenue and EBITDA trend

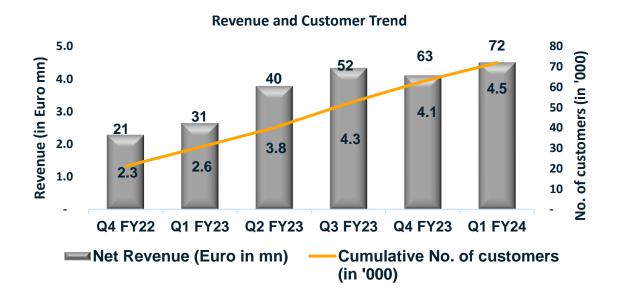


An update on Germany



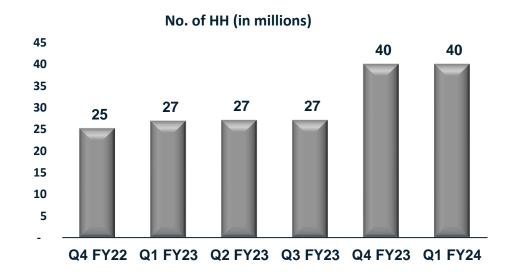
Germany venture increase in TAM (immediate addressable market) by ~20%

- Now clocking monthly revenue of Euro 1.5mn+ at 60%+ gross margins
- Omni-channel presence (digital is now 29%)
- Presence in 40 million households
- Dispatching 3.5k+ pieces/day
- Positive Customer Orientation: CSAT 96%+



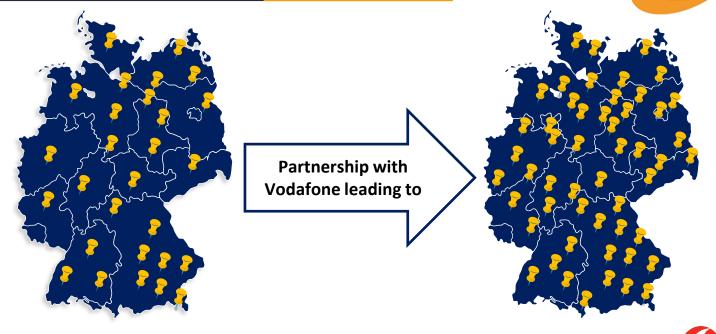






Germany: Strategic Partnership with Vodafone

- Vodafone have one of the largest cable TV network in Germany
- Added 13 million households
- PAN-Germany presence within 2 years of entering market
- To aid market leading growth



Presence in 60%
Households in Germany

27mn households (incl. 2 mn in Austria)



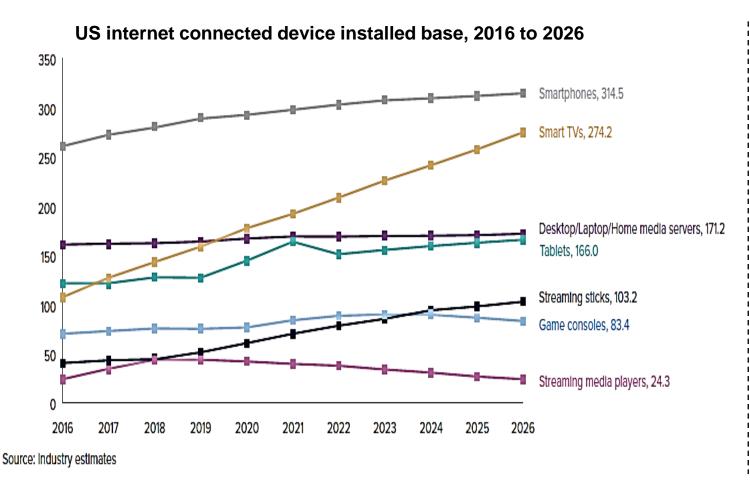
~40mn households (incl. 2mn in Austria)

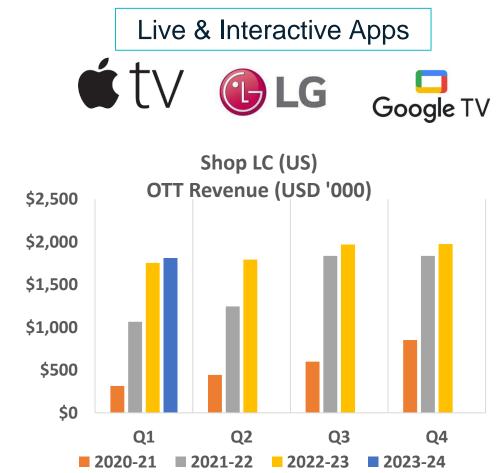
Positioned alongside market leaders in terms of household penetration

Widening Digital Presence OTT: Huge Growth opportunity



In US, OTT's are projected to be the fastest growing video distribution medium



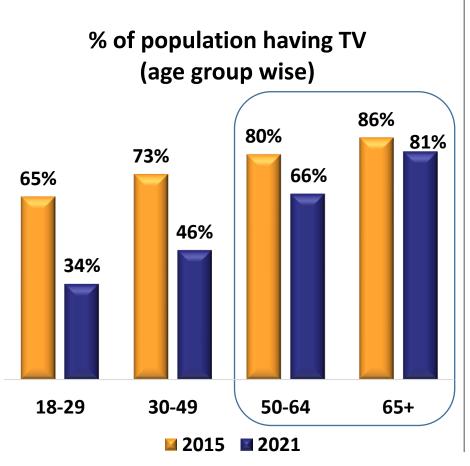


By 2026, there would be 1.1 bn connected devices in US, implying 3 devices per person- 'A HUGE OPPORTUNITY FOR OTT'

Capitalizing Cord Shifting through OTA



Our target demographics prefer watching traditional Pay-TV





Total OTA HH in US: 22mn

Low Power: ~17mn HH High Power: ~5mn HH

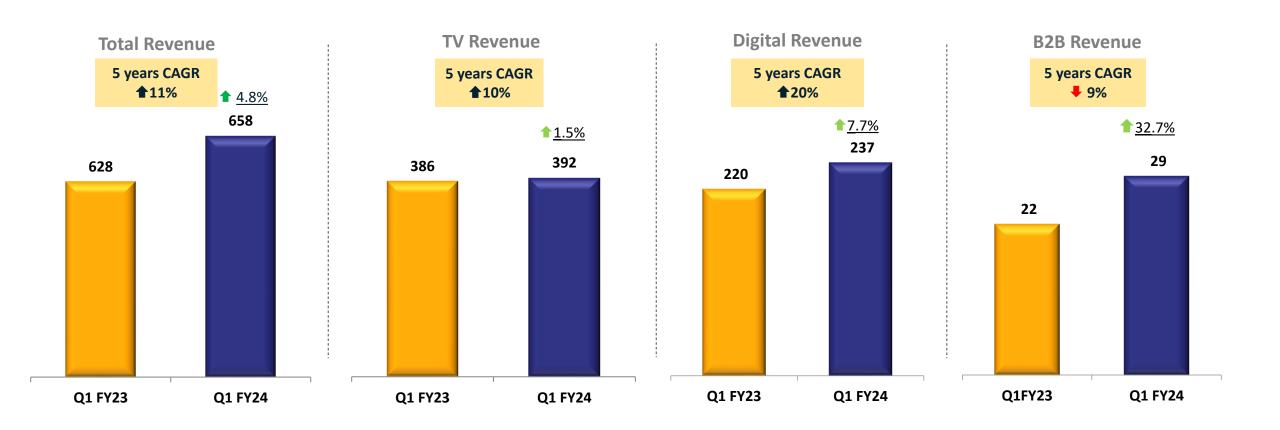
Shop LC's Presence 17mn

Revenue Mix: ~20%-25% of TV revenue

Financial Highlights – Q1 FY24 Performance



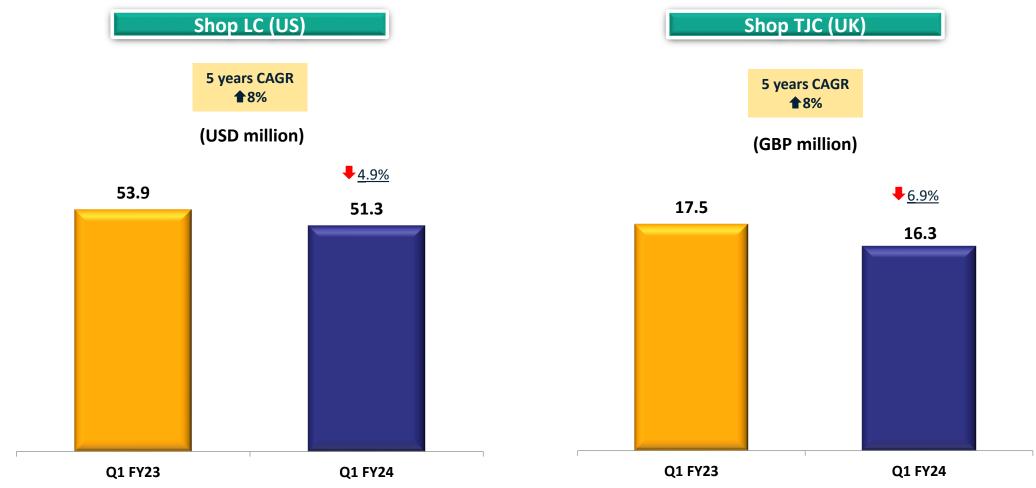
Fashion Jewellery, Lifestyle Products & Accessories (Rs. Cr)



Financial Highlights – Q1 FY24

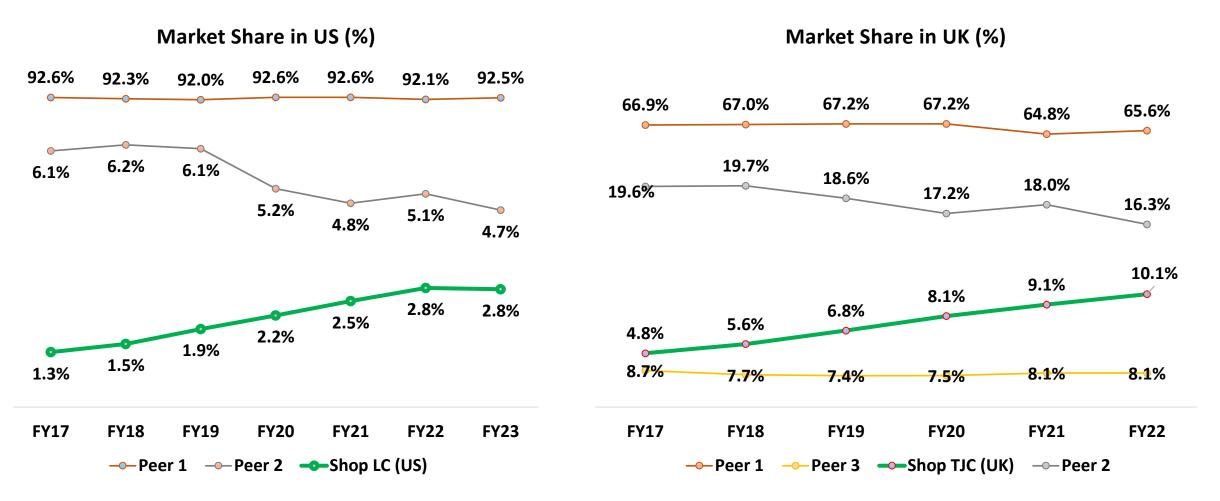


Revenue – (Local Currency)



Consistently Gaining Market Share





Retail Performance Trends – Q1 FY24

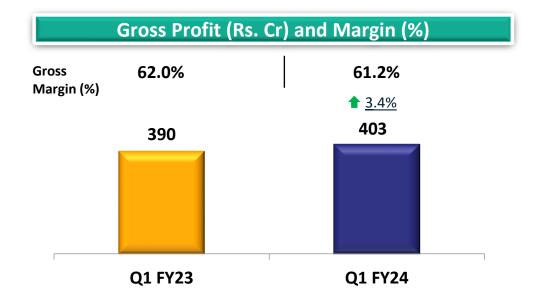


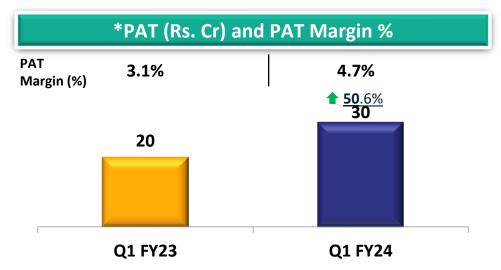


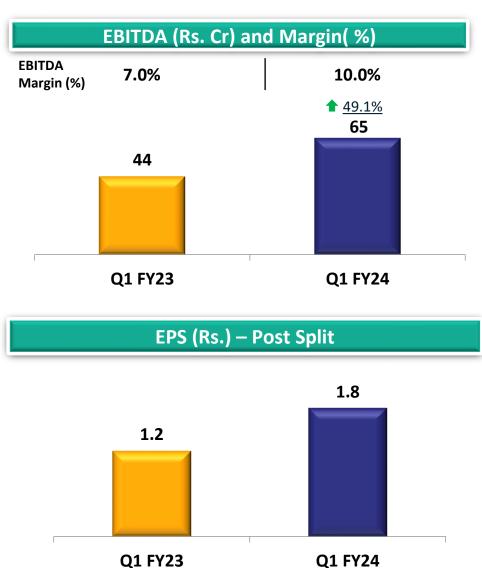


Financials – Q1 FY24 Performance









EBITDA Margin Walk



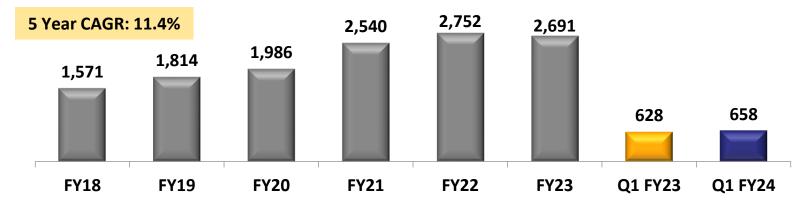
Particulars	% To Revenue	Remarks
EBITDA Q1 FY23	7.0%	
Gross Margin	(0.8%)	Product mix
Germany	(0.3%)	Impact pertains to currency conversion
Logistics cost	1 2.2%	Cost renegotiation and volume
Investment in digital & broadcasting	(0.7%)	Conscious investments for future capabilities
Others	1 2.6%	Cost efficiencies: IT contracts, marketing spends, etc.
EBITDA Q1 FY24	10.0%	

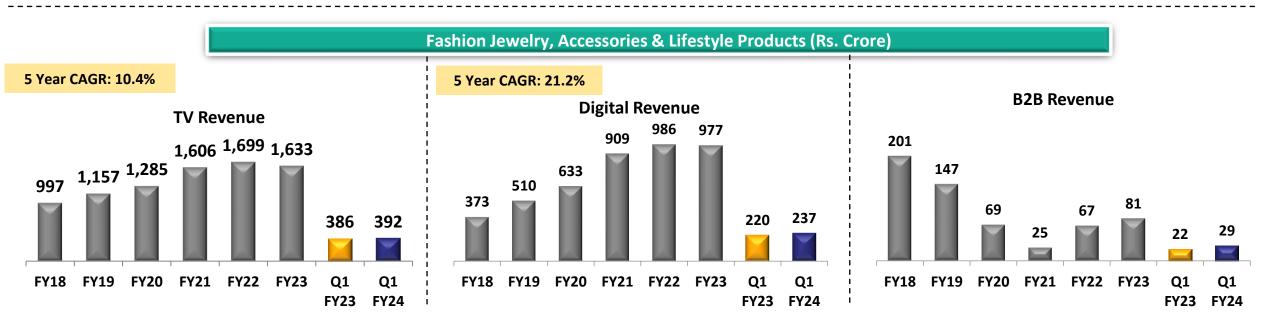


Financial Performance Trends





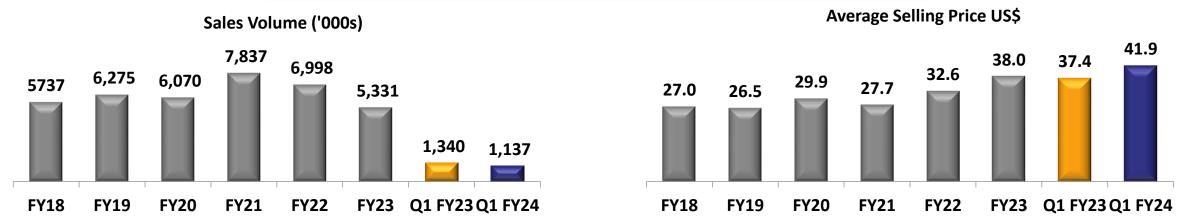




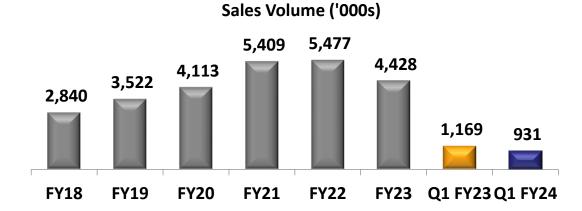
Retail Performance Trends

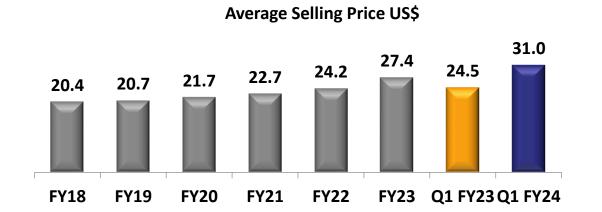






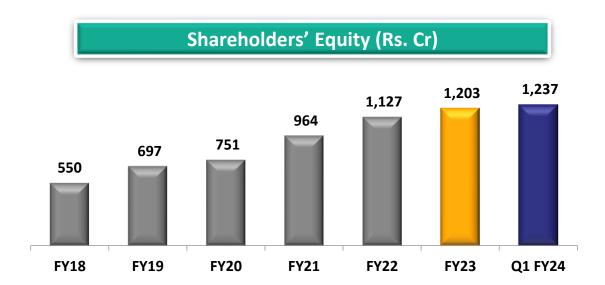


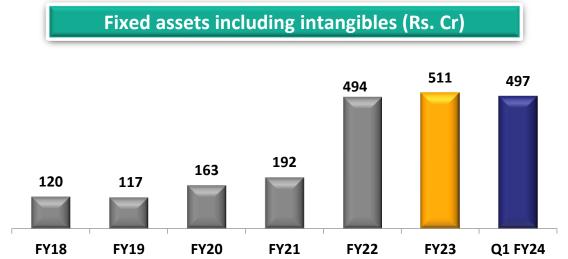





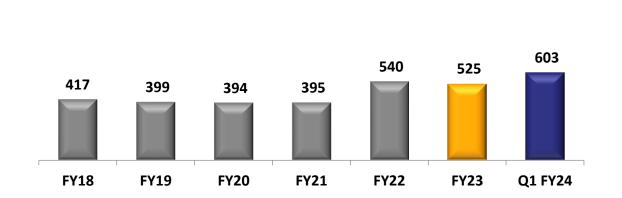
Financials – Annual Financial Performance









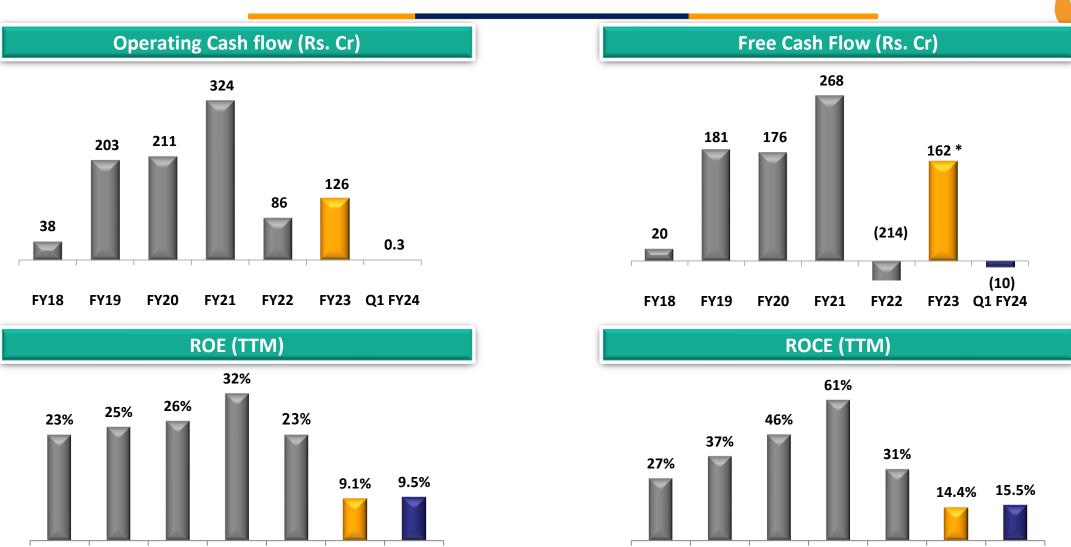


Net Assets* (Rs. Cr)

Note:

^{*} Net Assets is balancing figure arrived at by excluding shareholders equity, net debt, and fixed assets including intangibles

Financials Performance Trends & Ratios



FY18

FY19

FY20

FY21

FY22

FY23 Q1 FY24

FY23

Q1 FY24

FY22

FY21

FY18

FY19

FY20

^{*} After adjusting for term deposits worth Rs. 72 crore with maturity of more than 3 months Note: Cash flows in Q1 FY24 reflects impact of planned increase in inventory for upcoming season



Growth In Digital Commerce Markets



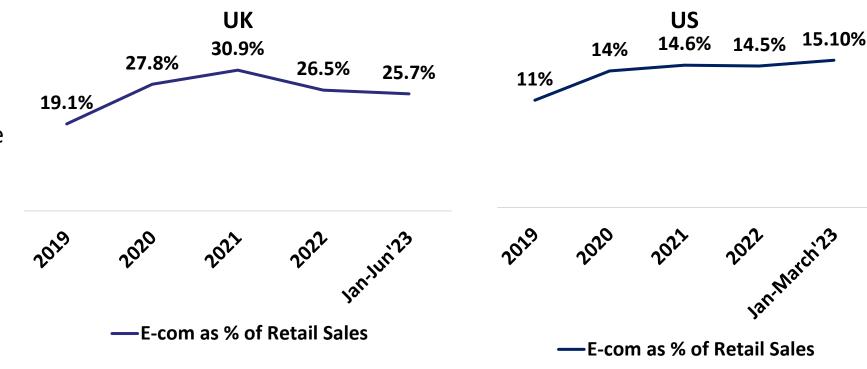
Digital Industry facing temporary headwinds in the US and the UK

UK

- Cost of living crisis
- Muted consumer sentiments
- Resultant industry wide decline in online sales mix

US

Gradual improvement in US retail market



Robust Corporate Governance



Q1 FY24

~Rs. 25 crores

Interim Dividend

Dividend Payout Policy

- 20-30% of consolidated free cash flows
- Balance between resource conservation and shareholder reward

B S R & Co. LLP
Statutory
Auditors

DELOITTE

Internal Auditors

Credit Rating
Long-term
ICRA A

(Stable Outlook)

CARE A (Stable)

Credit Rating
Short-term

ICRA A1

CARE A1

Awards & Accolades

India Risk Management Award from ICICI Lombard & CNBC-TV18



ICSI National Award for Excellence in Corporate Governance



LEED's PLATINUM & GOLD Certification





'Net Zero Energy Building' certified



India, US, UK & China GPTW®

Certified



Strong & Experienced Management





Mr. Sunil Agrawal Managing Director, VGL Group



Mr. Nitin Panwad Group CFO, VGL Group



Mr. Vineet Ganeriwala President, Shop LC (US)



Mr. Srikant Jha Managing Director, Shop TJC (UK)



Mr. Deepak Mishra Managing Director, Shop LC (Germany)



Mr. Ankur Sogani Vice President, Commercial, Vice President, Operations, Vice President, Supply Chain, Shop LC (US)



Mr. Deepak Sharma Shop LC (US)



Mr. Raj Singh VGL Group



Mr. Pushpendra Singh Vice President, Human Resources, VGL Group



Mr. Mohammed Farooq Group Chief Technology officer



Mr. Ashish Dawra Vice President, Global IT

Sustainability Initiatives











ENERGY

Solar 3.23 mw Solar power capacity meets 100% power requirement at manufacturing units in Jaipur Generated 12.4 Mn KWH units since inception

EV

184 two-wheelers & **3** four-wheelers for employees' commute. Replaced 12 buses till date

BIODIVERSITY

~28,000

Saplings planted for developing 2 Miyawaki forests

~7,000

Additional saplings planted till date in office premises, RIICO Garden and Government Schools

WATER

6100 KL Rainwater harvested per annum

500 KL

Rainwater Storage Tank commissioned

WASTE

100%

Conversion of biodegradable waste (vegetables, food, leaves) into manure

2,200 Kg

E-waste recycled till date

~1,750 Kg

Plastic waste recycled till date

To Become Carbon Neutral in Scope 1 and 2 GHG emissions by 2031

Growth With Responsibility





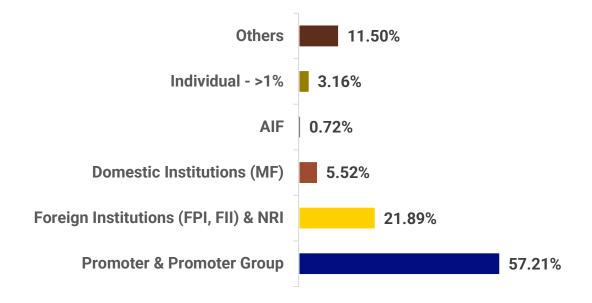
- Till date Served **78 million** meals to underprivileged children through flagship One for One Program, **Your Purchase Feeds...**
- Local charity partners
 - ✓ Akshaya Patra in India
 - ✓ No Kid Hungry and Backpack Friends in US
 - ✓ Magic Breakfast & Felix Project in UK
- Serving ~48k meals every school day
- To serve 1 million meals per day by FY31

Shareholding Pattern: As on 30th June 2023



Key Shareholders	Holding as on 30th-June-23
Nalanda India Fund Limited	10.17%
Motilal Oswal Flexi Cap Fund	5.49%
Malabar India Fund Limited	5.39%
Vanguard	1.58%
Taiyo Greater India Fund	1.77%
Vijay Kedia	1.95%
Ashish Kacholia	1.21%
Government Pension Fund Global	0.32%

Shareholding Pattern







Company:

Vaibhav Global Limited

Nitin Panwad, Group CFO nitin.panwad@vglgroup.com

Prashant Saraswat
Head-Investor Relations
prashant.saraswat@vglgroup.com

www.vaibhavglobal.com

Investor Relations Advisors:

Adfactorspr Pvt. Ltd.

Amit Sharma amit.sharma@adfactorspr.com

Disha Shah disha.shah@adfactorspr.com

www.adfactorspr.com